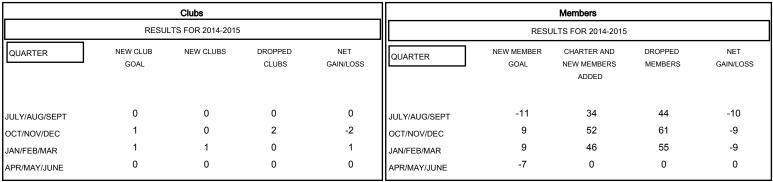


## MONTHLY MEMBERSHIP PROGRESS REPORT

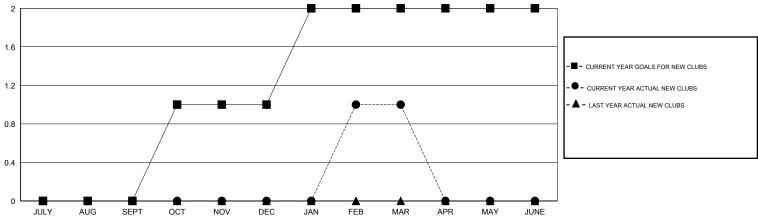
## District 16 N

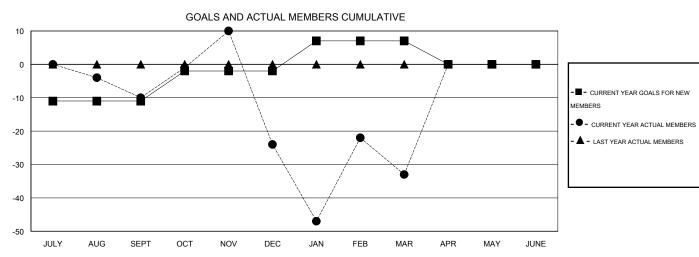
Results as of: 3/31/2015

GMT: OPEN LOCATION NEW JERSEY GMT CA 1



## GOALS AND ACTUAL NEW CLUBS CUMULATIVE





DROPPED CLUBS: 2  DROPPED MEMBERS		32 CLUBS OF 67 ADDED 1 OR MORE NEW MEMBERS	GENDER DISTRIBUTION  MALE 1,261 (73.36%)  FEMALE 458 (26.64%)	
DECEASED CLUB CANCELLED OTHER	15 28 122	CLICK HERE FOR HEALTH ASSESSMENT DATA	FAMILY UNIT MEMBERS  HEAD OF HOUSEHOLD  NON-HEAD OF HOUSEHOLD	249 119 130
TOTAL	165		NON-HEAD OF HOUSEHOLD	13